


WHY 4-H PI	ROJECTS & EXHIBITS?	<mark>ତ</mark>
discovering a sp areas. A 4-H p	e tools for teaching youth hands-on skills by park and developing their interests in certain oroject is an area of emphasis in which a 4-H'er learns and keeps records.	
	exhibit is an item resulting from project work that chosen to bring to the fair (or other showcasing e evaluated by a judge.	

No.

K·STATE | 4-H










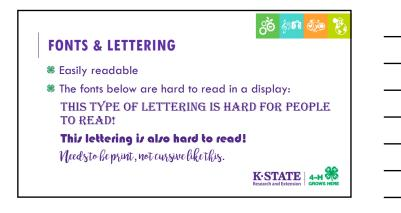





WHAT IS AN EDUCATIONAL EXHIBIT? Webster's dictionary says it is a setting or presentation of something in open view. In simple terms, it is some type of display that TEACHES the person looking at it about a topic. It is a visual display!









5





CITING SOURCES:

ුර් 🌮 🐼 🕉

% Purpose is to educate, so research your topic.

Cite your resources somewhere on your exhibit!

- * For websites remember No Wikipedia. BUT --- check out the sources for a Wikipedia article. Need title, author's name.
- #For interviews, you need the person's name and professional title.
- # For a book or pamphlet: title, author's name, copyright, page number.

K-STATE

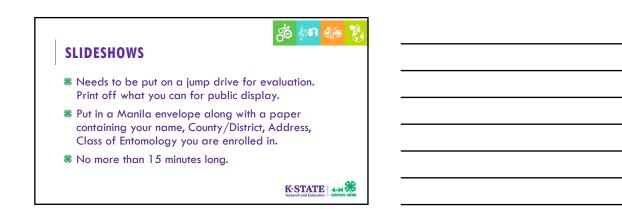
STANDARD DISPLAY BOX

Remember if you put an exhibit in a standard display box, the exhibit must be put in the box so the box can be displayed horizontally.

1		Line of the local division of the local divi			
		FACTS A		ECTS	1
1			2 1000		
	1000 110	-			
1.		-	-	1000	
	-				N.
1110	Printing and	-	E.C.		
	19532				

දුම 🔅 🕅 🔅





MATERIALS

ැති 🖗 🐼 🇞

- Don't have to be purchased; don't have to be expensive.
- # Use things you have around the house.
- Mother Nature provides lots of materials.
- Think outside the box! Be creative!

