
2018 State Fair Photography Judging Class 1 Toads



Select class

Class 1 – Toads

Class 2 - B&W Hands

Class 3 - Silhouettes


Class 4 - Collections

Class 5 – Birds

Class 6 – Butterflies

Intermediate Problem

Senior Problem









Class 1 - Toads

Placing 2-1-4-3

V V V

Cuts 2 4 5









Good focus, lighting Good texture crisp eyes Sb cropped closer Upper rt corner is

distracting

#2

#1
Fills frame, Nice focus
Blurred background
Sharp, crisp eyes
Bot. left overexposed
Toad overexposed

#4
Fills frame
Nice texture
Looking wrong way
Overexposed
Hopping out of pic
Strip makes it centerd

#3
Lighting is ok
Good stop action
Doesn't fill frame
Needs cropped closer

2018 State Fair Photography Judging Class 2 B&W Hands









1 2 3 4

Select class

Class 1 – Toads

Class 2 – B&W Hands

Class 3 – Silhouettes

Class 4 - Collections

Class 5 – Birds

Class 6 - Butterflies


Intermediate Problem

Senior Problem









Class 2 – B&B Hands

Placing 1-4-2-3

V V V

Cuts 3 5 3









#1

Well lit
Great detail
Roes is sharp and
crisp
Loose detail at top of
picture

#4

Fills the frame
Good texture
Background helps
hands stand out
Neckline detracts from
eye appeal

#2

Good focus
Lighting is a challenge
Edge merger on top
Wrist needs to be
leading line

#3

Good texture
Good detail & texture
bottom left
Lighting is a challenge
Top out of focus
Loose detail in cloth

2018 State Fair Photography Judging Class 3 Silhouettes









1 2 3 4

Select class

Class 1 – Toads

Class 2 - B&W Hands

Class 3 - Silhouettes


Class 4 – Collections


Class 5 – Birds

Class 6 - Butterflies


Intermediate Problem

Senior Problem









Class 3 - Silhouettes

Placing 3-1-4-2

V V V

Cuts 2 3 6










#3
Nice low horizon
Good color & focus
Cloud colors frame it
Would be better as a
vertical picture

#1
Good color
Awesome reflection
Nice leading lines
Bottle is centered

#4
Good focus
Horizon line is low
Food soft pastel
background
Hand is dark
Need better placement of
subject

#2
Nice horizon
placement
Good focus
Big hotspot
No real strong subject
LL corner very dark

2018 State Fair Photography Judging Class 4 Collections



Select class

Class 1 – Toads

Class 2 – B&W Hands

Class 3 – Silhouettes

Class 4 - Collections

Class 5 – Birds


Class 6 - Butterflies

Intermediate Problem

Senior Problem









Class 4 - Collections

Placing 2-3-4-1

V V V

Cuts 4 3 5









#2

Good focus & lighting Nice contrast Good highlights Hotspots weaken picture #3

Good focus
Fills the frame
Interesting
arrangement
Nice contrast
Hotspot bottom left


#4

Good focus & texture
Fills frame
Underexposed bottom
left
Background corner
distracting

#1

Focus good in bottom third Not a strong subject Busy Lighting is a challenge

2018 State Fair Photography Judging Class 5 Birds



Select class

Class 1 – Toads

Class 2 - B&W Hands

Class 3 - Silhouettes


Class 4 - Collections


Class 5 – Birds

Class 6 - Butterflies


Intermediate Problem

Senior Problem









Class 5 - Birds

Placing 1-2-4-3

V V V

Cuts 2 5 3










#1
Fills the frame
Sharp focus
Crisp eyes
Good depth of field

#2
Good focus
Good highlight in eye
Needs cropped closer
Vertical shot would be
better

#4
Nice exposure
Good color & light
Good stop action
Too much negative
space
Hot spot in corner

#3
Nice light
Good color
Too centered
Too much negative
space

2018 State Fair Photography Judging Class 6 Butterflies



Select class

Class 1 – Toads

Class 2 - B&W Hands

Class 3 – Silhouettes


Class 4 – Collections


Class 5 – Birds


Class 6 - Butterflies


Intermediate Problem

Senior Problem









Class 6 - Butterflies

Placing 4-3-2-1

V V V

Cuts 4 2 5









#4

Fills the frame
Awesome focus
Good color & contrast
Large depth of field
Upper left corner is
distracting

#3

Fills the frame
Nice color
Edge merger
Centered
Focus on butterfly
could be better

#2

Nice lighting
Nice depth of field
Good focus
Doesn't fill frame
centered

#1

Good focus
Lighting s a challenge
Doesn't fill frame
Too centered
horizontally

2018 State Fair Photography Judging Intermediate Problem









1

2

3

4

Select class

Class 1 – Toads

Class 2 - B&W Hands

Class 3 - Silhouettes

Class 4 – Collections

Class 5 – Birds

Class 6 - Butterflies


Intermediate Problem


Senior Problem


Choose the photo that best represents each mode: A. Macro B. automatic C. landscape D. sports/action

Click on a photo for a full screen view, click on the large image to return to this page. Write your placing down on paper then click the button to see official placing and reasons










Intermediate Problem

Placing 4-2-1-3

1 correct = 13 points

2 correct = 25 points

4 correct = 50 points









#4
Macro
For close-ups of small subjects

#2
Landscape
Camera chooses a
smaller aperture for
larger depth of field

#1
Automatic
Good for average
conditions

#3
Sports/Action
Camera chooses a
faster shutter speed to
stop action

2018 State Fair Photography Judging Senior Problem



1 2 3 4 5

Select class

Class 1 - Toads

Class 2 - B&W Hands

Class 3 – Silhouettes

Class 4 - Collections

Class 5 - Birds

Class 6 - Butterflies

Intermediate Problem

Senior Problem

Choose the photo that can be improved the most by the following:


A. Color compensation

B. use aperture priority


C. increase ISO


D. adj. exposure compensation


Click on a photo for a full screen view, click on the large image to return to this page. Write your placing down on paper then click the button to see official placing and reasons











Senior Problem

Placing 4-1-2-3

1 correct = 13 points

2 correct = 25 points

3 correct = 38 points

4 correct = 50 points









#4
Color compensation
Use the white balance
control on your
camera

#1
Aperture priority
By using aperture
priority you can
choose a small
aperture for a large
depth of field

#2
Increase the ISO
By setting the ISO to
a higher number the
camera could use a
faster shutter speed to
stop action

#3
By setting the exposure compensation to darken the image and gain detail in the white area