


Updated 3/2024

- Which portfolio are you going to enter? There are two categories for portfolios.
- 1. Growth Portfolio—class 4807
 - 1. One photo for each year of enrollment in project.
 - 2. Photos are to be 8X10 and unmounted
 - 3. Information sheet for each photo
- 2. Career Portfolio---class 4808
 - 1. Photos are to be 8X10 and unmounted.
 - 2. Ten photos showing skill development in a photography area of your choice.
 - 3. A one page summery should be included.

See State Fair book for more information



web site. Go to the photography project page, the links to the forms are on the right.



Portfolio Label

Fill out information and attach State Fair label. Bridget Harlan Cut from sheet on solid black iley County 800: Color Photos - 3 Years or Less in Proline. Fold on dotted lines. Open portfolio and insert spine label. Extension Unit State Fair entry label here libbon placing here


Growth Portfolio

- Photo must be 8X10 and may be color or black & white and must be **unmounted**.
- Fill out the information sheet for each photo. The camera information can be found by going to the properties of the image file and click on the details tab.
- Insert information sheet on the left and photo on the right.



Camera Brand	Skill set used to create photo:	
Camera Model		
Mode		
Focal length		
Aperture		
Shutter speed		
ISO	Goal for the year:	
Exposure com- pensation		
Flash mode		
Date taken		
Describe growth i	n project:	

Career Portfolio Summary sheet in first page.




Photography Career Portfolio Summary Sheet

Goals for pursui	ng this area of photography:	
2		
What skills were	learned	
what skins were	learned.	
0		
1	l/or career explorations:	
List Mentors and	for career explorations:	

Career Portfolio

- Photo must be 8X10 and may be color or black & white and must be **unmounted**.
- Fill out the information sheet for each photo. The camera information can be found by going to the properties of the image file and click on the details tab.
- Insert information sheet on the left and photo on the right.



Photography Career Portfolio Photo Information Sheet

Camera Brand	
Camera Model	
Mode	
Focal length	
Lens focal length range	
Aperture	
Shutter speed	
ISO	
Exposure compensation	
Flash mode	
Filters/extenders used	
Date taken	

omments: Lighting setup, editing information & etc